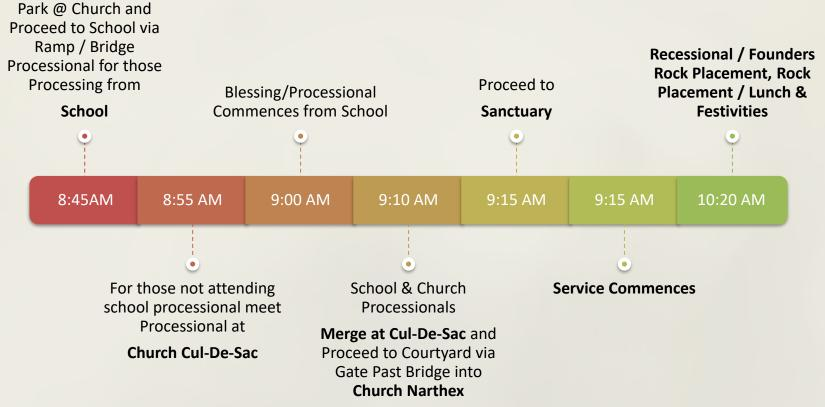


Processional, Recessional & Set-Up Guide Sunday, February 23, 2025

35th Anniversary Timeline

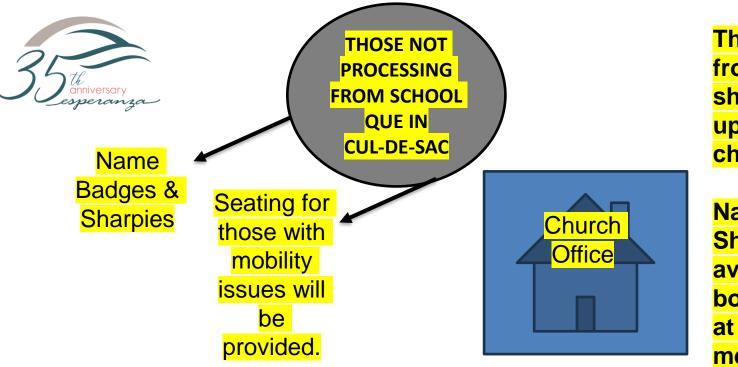


Yellow Numbered Circles Describing Each Movement

- 1. Monte Vista Processional
- 2. Church Processional Group Merges with School Processional Group
- 3. Process to Sanctuary through Narthex
- 4. Anniversary Service
- 5. Recessional through Fellowship Hall
- 6. Stones Distribution
- 7. Stones Placement (placeholder stones)
- 8. Luncheon




Arrival – Church & School



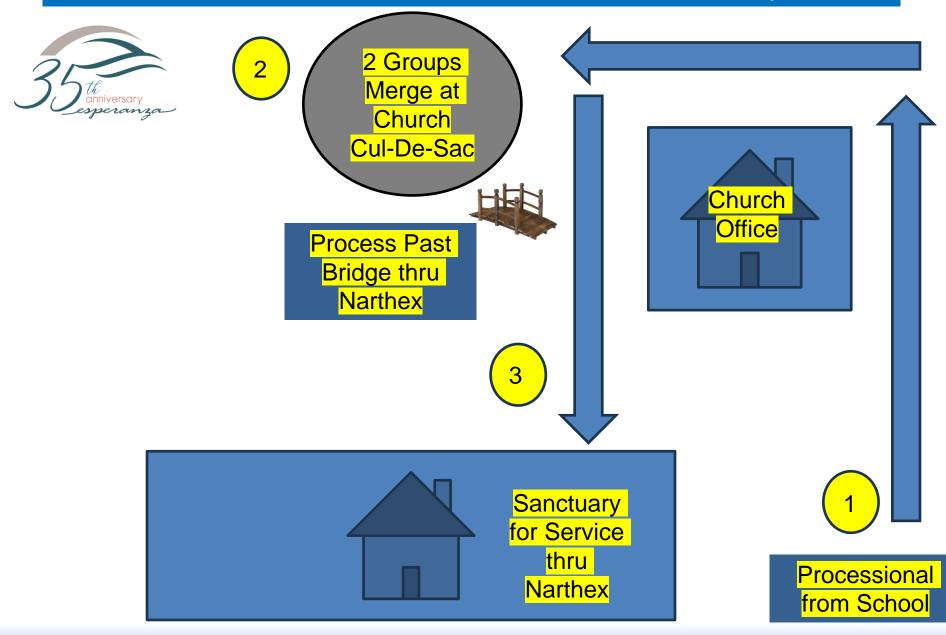
Those processing from Monte Vista should report there upon arrival at the church parking lot.

Name Badges & Sharpies will be available at the bottom of the ramp at the school meeting place.

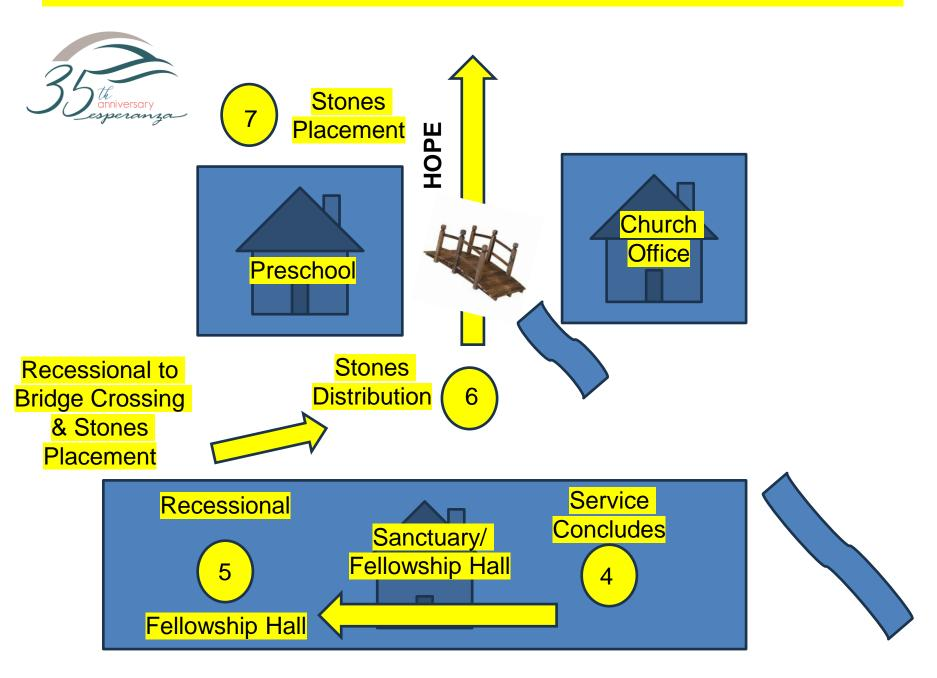
Both Processional Lines will Merge in the Cul-De-Sac near to the sidewalk for a prayer and Pastor Chris remarks



Processional from School & Church Cul-De-Sac to Sanctuary



Recessional to Stone Placement & Luncheon



Overall Diagram Post Service



